



#### **OFFERING SUMMARY**

Building Size: 4,833 SF

Available SF: 4,833 SF

Lot Size: 0.5 Acres


Zoning: Commercial


### **PROPERTY OVERVIEW**

Restaurant building for lease along S. Meridian just south of Interstate 40. The building features restaurant equipment, great visibility and pylon signage along this heavily trafficked stretch of S. Meridian with over 25,000 VPD. Excellent location for a QSR or fast casual restaurant concept in this strong area of hotel traffic just north of Will Rogers Airport. The surrounding businesses include hotels, restaurants, and national credit retail.

SPACES	LEASE RATE	SPACE SIZE
2035 S Meridian Ave, Unit A	\$18.00 SF/yr	4,833 SF

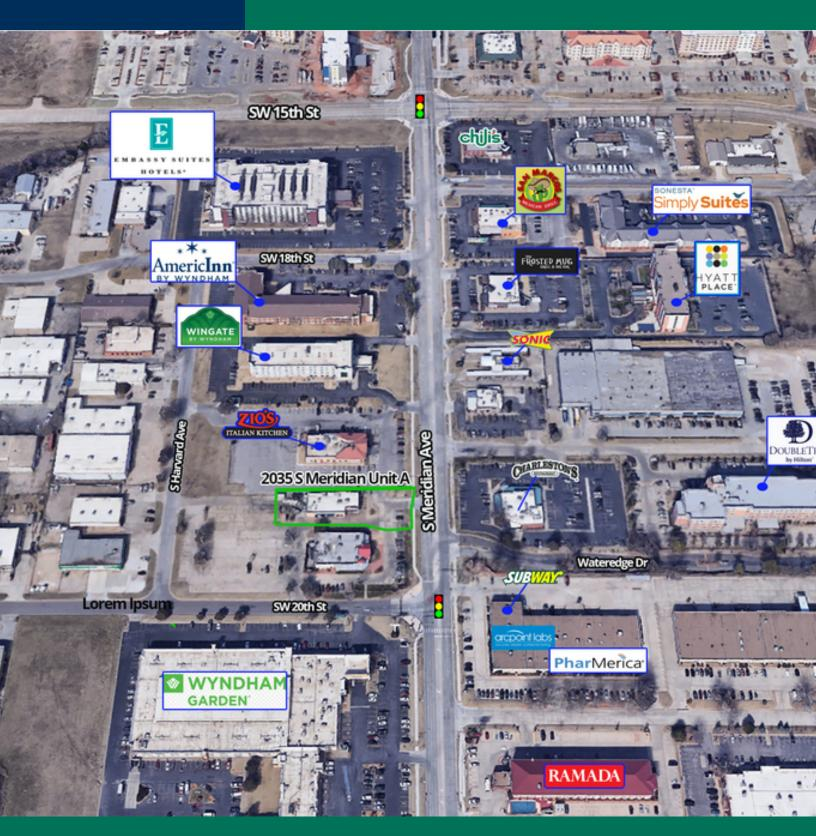






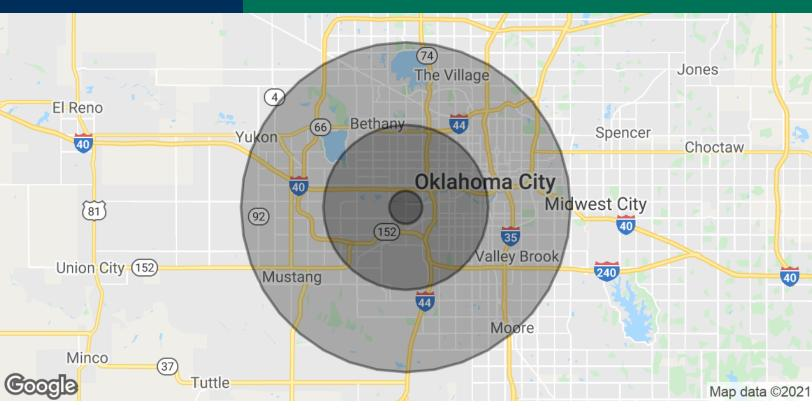
GEORGE WILLIAMS, CCIM 405.239.1270 gwilliams@priceedwards.com priceedwards.com





GEORGE WILLIAMS, CCIM 405.239.1270 gwilliams@priceedwards.com priceedwards.com





POPULATION	1 MILE	5 MILES	10 MILES
Total Population	1,812	172,584	573,015
Average age	36.4	32.2	34.9
Average age (Male)	35.4	31.5	33.9
Average age (Female)	38.9	33.1	35.9
HOUSEHOLDS & INCOME	1 MILE	5 MILES	10 MILES
Total households	719	64,890	226,945
# of persons per HH	2.5	2.7	2.5
Average HH income	\$43,029	\$42,017	\$56,115
Average house value	\$57,039	\$94,551	\$146,811

<sup>\*</sup> Demographic data derived from 2010 US Census

09072021