1515 - 1603 S Division St, Guthrie, OK 73044





RETAIL SPACE FOR LEASE

PROPERTY OVERVIEW

Available SF: 4,251 - 7,382 SF Guthrie Plaza has 3 spaces available, offering great visibility. Walgreens and Galleria Furniture, the shadow anchors offer excellent foot traffic as does Dollar General and AutoZone.

Suite 1515: 7.382 SF Large parking lot, offers ample parking.

Located directly across the street from the Wal-Mart SuperCenter at a signaled intersection, making excellent access.

Suite 1523: 4.251 SF

4.685 SF Suite 1525:

Lease Rate: \$4.50 SF/yr (NNN)

Building Size: 17,800

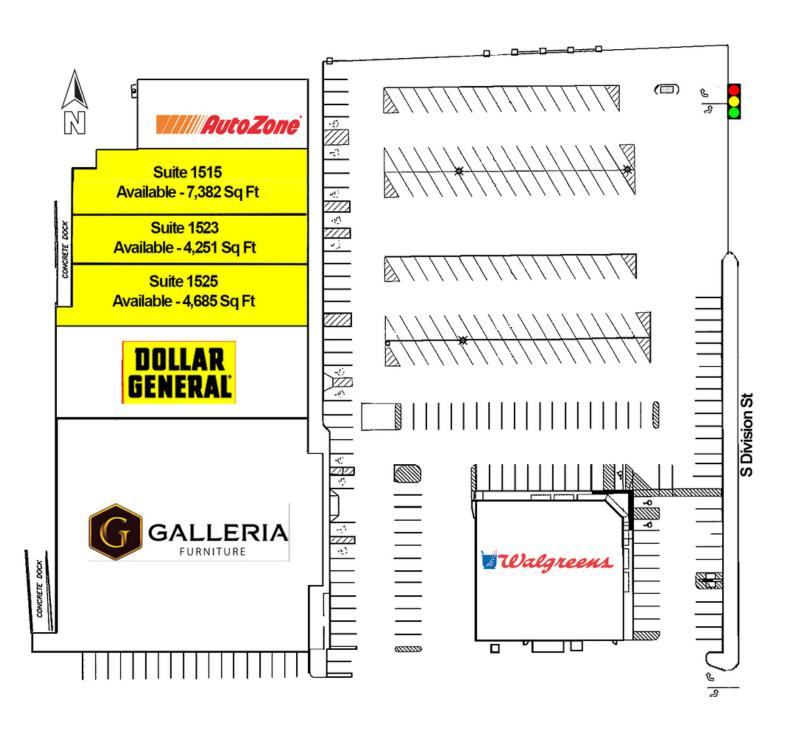
080719





1515 - 1603 S Division St, Guthrie, OK 73044





ROSHA WOOD

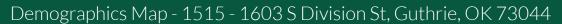
1515 - 1603 S Division St, Guthrie, OK 73044



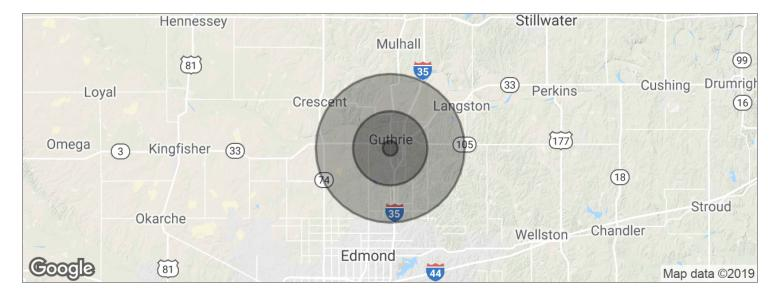




ROSHA WOOD







POPULATION	1 MILE	5 MILES	10 MILES
Total population	877	17,586	34,591
Median age	32.5	32.6	35.9
Median age (Male)	30.4	31.7	35.1
Median age (Female)	34.5	33.9	37.3
HOUSEHOLDS & INCOME	1 MILE	5 MILES	10 MILES
Total households	303	6,499	12,600
# of persons per HH	2.9	2.7	2.7
Average HH income	\$44,214	\$53,538	\$67,163
Average house value		\$132,593	\$291,900

 $^{^{}st}$ Demographic data derived from 2010 US Census

ROSHA WOOD