

6807 - 7013 N May Ave, Oklahoma City, OK 73116



### **OFFERING SUMMARY**

Lease Rate:	\$11.00 SF/yr (NNN)
NNN charge:	\$2.53 PSF
2-Building Total Size:	56,247 SF
North Building:	17,047 SF
South Building:	38,200 SF
Available SF:	2,434 - 5,000 SF

Lot Size: 3.54 Acres

Market: North

#### **PROPERTY OVERVIEW**

Great access with approximately 25,000 cars daily on the busy artery, May Avenue. Located between NW 63rd & Wilshire Blvd, this retail corridor serves all parts of north Oklahoma City. Local, regional and national retailers surround this property and the visibility and access is excellent.

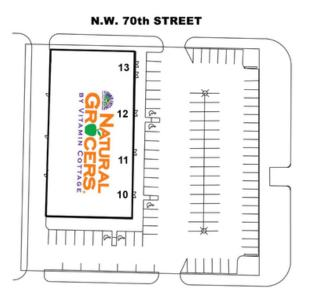
Note: TI can be worked into a deal for a higher negotiated rate.

SPACES		LEASE RATE		SPACE SIZE	
6907 - 8	South Building	\$11.00 SF/yr	As-Is Rate	5,000 SF	
6813 -9	South Building	\$11.00 SF/yr	As-Is Rate	2,434 SF	
6807 - 1	South Building	\$11.00 SF/yr	As-Is Rate	2,500 SF	

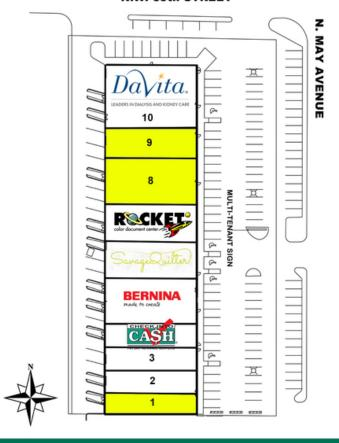


6807 - 7013 N May Ave, Oklahoma City, OK 73116

### **LAKEWOOD SHOPPING CENTER**



### N.W. 69th STREET



### Location

6807 - 7013 N May Avenue Oklahoma City, OK 73116

# Building Area North Building

10	Natural Grocers	4,841	SF
11	Natural Grocers	3,752	SF
12	Natural Grocers	4,234	SF
13	Natural Grocers	4,220	SF

17,047 SF

### Courth Duilding

**Total North Building** 

South Building			
1	AVAILABLE	2,500	SF
2	Beau's Beauty & Nails	2,500	SF
3	Pearl of Orient Massage	2,500	SF
4	Check Into Cash 2,500		SF
5	Bernina Sewing Center	5,000	SF
6	The Savage Quilter	4,000	SF
7	Rocket color	4,000	SF
8	AVAILABLE	5,000	SF
9	AVAILABLE	2,434	SF
10	Davita	7,766	SF
Total S	Total South Building 38,200		SF
Total Building Area		56,247	SF
Land Area			
North	Area	1.4382	Acres

cres
cres


### Total Land Area 3.54 Acres

### Parking

otal	Provided	238	Spaces
Ju	TTOVIGEG	230	9



6807 - 7013 N May Ave, Oklahoma City, OK 73116





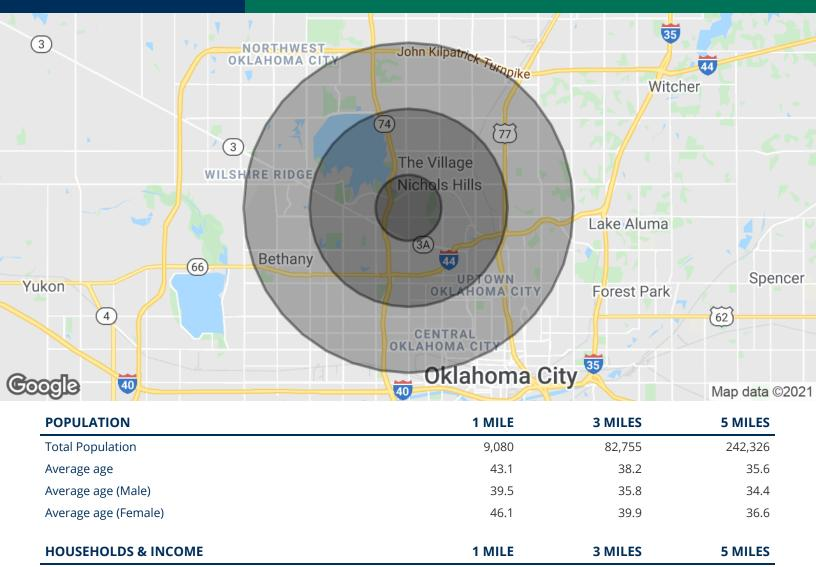




EV ERNST 405.843.7474 eernst@priceedwards.com priceedwards.com



6807 - 7013 N May Ave, Oklahoma City, OK 73116



* Demographic data derived	from 2010 US Census

### **TRAFFIC COUNTS:**

Total households

# of persons per HH

Average HH income

Average house value

N May Ave	North	25,633
N May Ave	South	25,874
		080621

4.711

\$84,308

\$247,243

1.9

38,306

\$68,510

\$194,930

2.2

105,931

\$59,309

\$164,341

2.3

EV ERNST 405.843.7474 eernst@priceedwards.com priceedwards.com