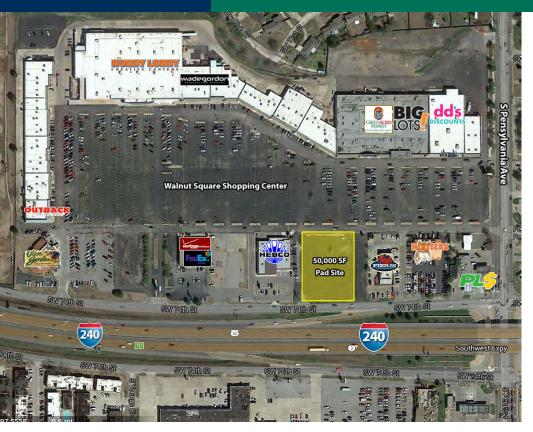


Walnut Square - Pad Site

2201 W Interstate 240 Service Road, Oklahoma City, OK 73159



RETAIL SPACE NOW AVAILABLE

Lease Rate:	Negotiable
Available SF:	50,000 SF
Sub Market:	South Oklahoma City
Cross Streets:	l-240 (SW 74th) & S Pennsylvania Ave
	11292022

COMMENTS

The building has been razed; creating this pad site, which rarely become available on the highly traveled Interstate 240.

This pad site is available for Ground Lease or Build To Suit.

Offering excellent visibility from Interstate 240; the main retail corridor for south Oklahoma City.

EV ERNST 405.843.7474 eernst@priceedwards.com priceedwards.com GEORGE WILLIAMS, CCIM 405.239.1270 gwilliams@priceedwards.com priceedwards.com JACOB SIMON 405.239.1248 jsimon@priceedwards.com priceedwards.com

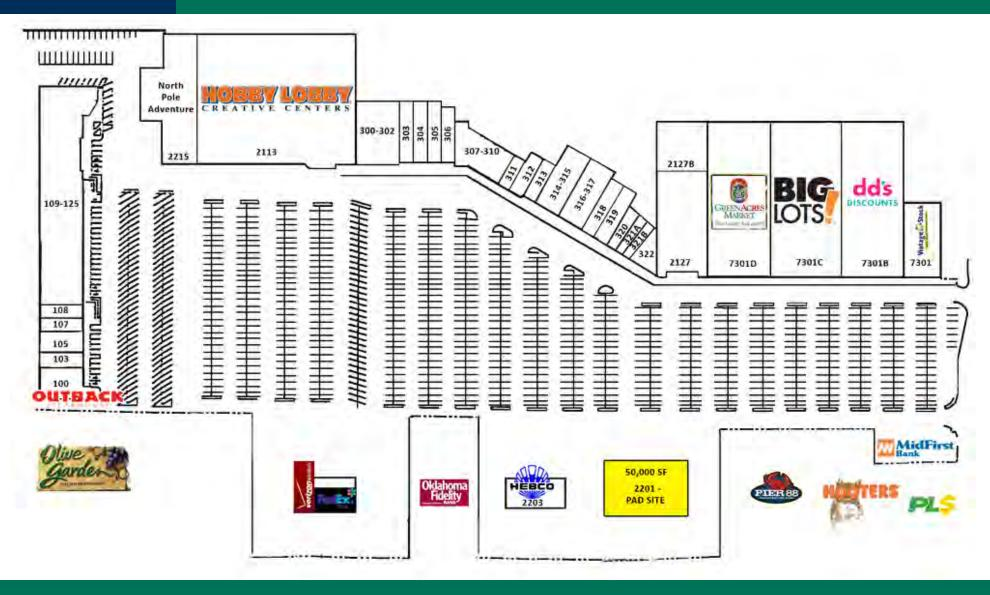
AARON DIEHL 405.651.3308 adiehl@priceedwards.com priceedwards.com

The information contained herein is from sources deemed reliable. No representation is made to the accuracy herein. Photos herein are the property of their respective owners, and use of them without express written consent of the owner is prohibited



Walnut Square - Pad Site

2201 W Interstate 240 Service Road, Oklahoma City, OK 73159



EV ERNST 405.843.7474 eernst@priceedwards.com priceedwards.com GEORGE WILLIAMS, CCIM 405.239.1270 gwilliams@priceedwards.com priceedwards.com JACOB SIMON 405.239.1248 jsimon@priceedwards.com priceedwards.com

AARON DIEHL 405.651.3308 adiehl@priceedwards.com priceedwards.com

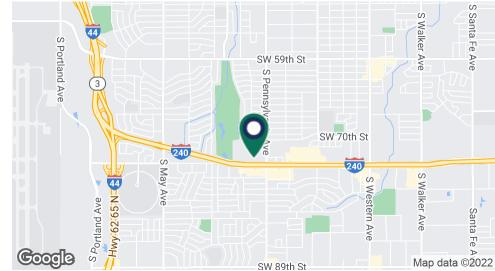
The information contained herein is from sources deemed reliable. No representation is made to the accuracy herein. Photos herein are the property of their respective owners, and use of them without express written consent of the owner is prohibited



Walnut Square - Pad Site

2201 W Interstate 240 Service Road, Oklahoma City, OK 73159







DEMOGRAPHICS (PER 2010 CENSUS; 5 MILES RADIUS)

Median Age	35.4
Median (Male)	49.9%
Total Population	198,920
Median (Female)	50.1
Total Households	72,374
# of Persons Per HH	2.7
Average HH Income	\$70,942

TRAFFIC COUNTS (PER ACOG)

S Pennsylvania Ave	North South	22,976 21,742
Interstate 240	East West	107,700 98,800

EV ERNST 405.843.7474 eernst@priceedwards.com priceedwards.com GEORGE WILLIAMS, CCIM 405.239.1270 gwilliams@priceedwards.com priceedwards.com JACOB SIMON 405.239.1248 jsimon@priceedwards.com priceedwards.com

AARON DIEHL 405.651.3308 adiehl@priceedwards.com priceedwards.com

The information contained herein is from sources deemed reliable. No representation is made to the accuracy herein. Photos herein are the property of their respective owners, and use of them without express written consent of the owner is prohibited